

NOAA Humidifier – smaller (lower flow) version (yours will have larger tubing and fittings)

Ribbon heater




What the high-flow assembled humidifier looks like

Water port (hole drilled



What our water circulation system looks like

<u>Switch</u> – shuts off heater when no water flow



Water pump controller (can adjust the pump flow)

Water filter

Water flow path:
reservoir → water
pump → inlet
(bottom) of
humidifier →
outlet (top) of
humidifier →
water float switch
→ water filter →
reservoir

Water pump

Water fill port

Water reservoir